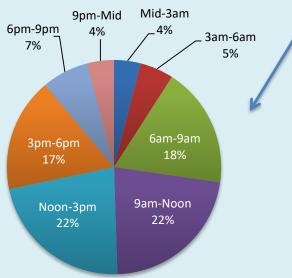
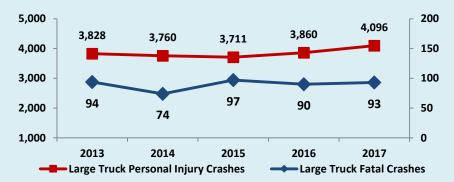
New York State Fact Sheet on Large Truck Crashes

Total and Large Truck Fatalities					
	2013	2014	2015	2016	2017
Total Fatalities	1,188	1,026	1,116	1,029	1,000
Large Truck Fatalities	105	79	109	97	101
% of Total Fatalities	9%	8%	10%	9%	10%

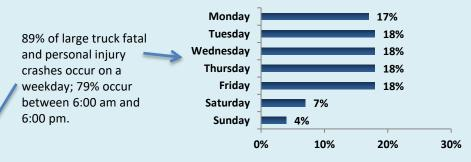
Large Truck Fatal and Personal Injury (F & PI) Crashes Time of Day: 2017 (N=4,160)



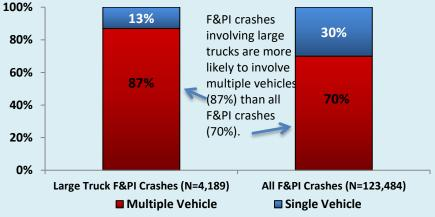
Large Truck F & PI Crashes



Large Truck F & PI Crashes by Day of Week: 2017 (N=4,189)



Large Truck F & PI Crashes vs. All F & PI Crashes Manner of Collision: 2017



Note: Fatalities and injuries refer to people, while crashes refer to the crash event. One crash event may involve more than one vehicle and more than one fatality and/or injury. All data were obtained from the NYS Department of Motor Vehicles.

Institute for Traffic Safety Management and Research, October 2018