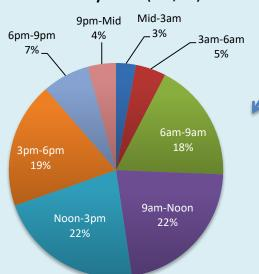
New York State Fact Sheet on Large Truck Crashes

| Total and Large Truck Fatalities | | | | | |
|----------------------------------|-------|-------|-------|-------|-------|
| | 2012 | 2013 | 2014 | 2015 | 2016 |
| Total Fatalities | 1,163 | 1,188 | 1,026 | 1,116 | 1,029 |
| Large Truck Fatalities | 92 | 105 | 79 | 109 | 97 |
| % of Total Fatalities | 8% | 9% | 8% | 10% | 9% |

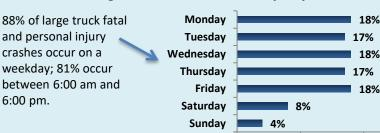
Large Truck Fatal and Personal Injury (F & PI) Crashes Time of Day: 2016 (N=3,916)

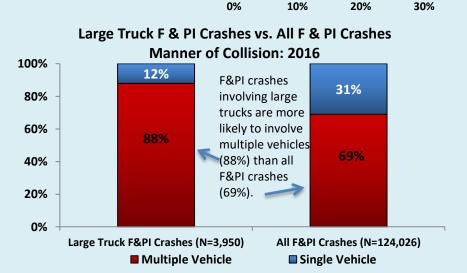


Large Truck F & PI Crashes



Large Truck F & PI Crashes by Day of Week: 2016 (N=3,950)





Note: Fatalities and injuries refer to people, while crashes refer to the crash event. One crash event may involve more than one vehicle and more than one fatality and/or injury. All data were obtained from the NYS Department of Motor Vehicles.

Institute for Traffic Safety Management and Research, October 2017