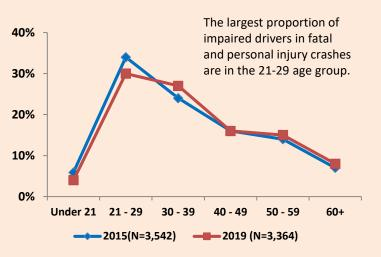
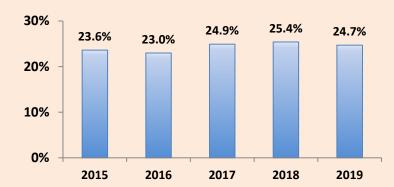
New York State Fact Sheet on Alcohol-Related Crashes*

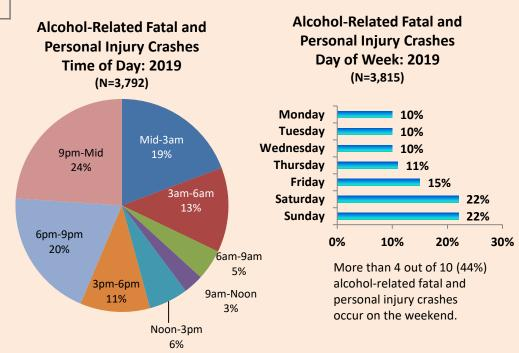
Total and Alcohol-Related (A-R) Fatalities					
	2015	2016	2017	2018	2019
Total Fatalities	1,116	1,029	1,000	936	938
Number of A-R Fatalities	313	272	252	295	251
% of Total Fatalities	28%	26%	25%	32%	27%

Alcohol-Related Fatal and Personal Injury Crashes Alcohol-Impaired Drivers by Age Group



Alcohol-Related Fatal and Personal Injury Crashes Percentage of Alcohol-Impaired Drivers Who Are Female





Note: Fatalities refer to people, while fatal crashes refer to the crash event. One fatal crash (the event) may involve more than one vehicle and more than one fatality.

Source: All data were obtained from the NYS Department of Motor Vehicles.

^{*}Alcohol-Related Crashes are identified based on the presence of a contributing factor for alcohol involvement or a citation for driving while impaired by alcohol or a positive BAC. Includes police-reported crashes only.