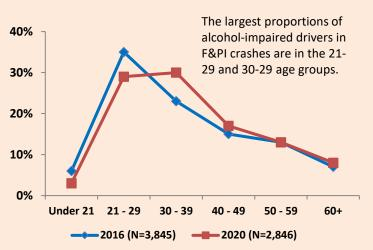
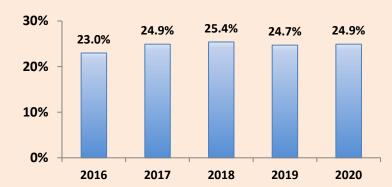
New York State Fact Sheet on Alcohol-Related Crashes*

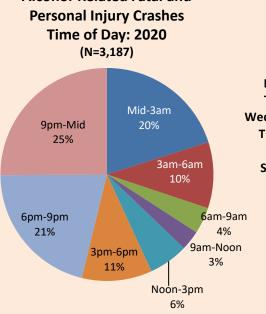
Total and Alcohol-Related (A-R) Fatalities 2020 2016 2017 2018 2019 **Total Fatalities** 1,029 1,000 936 938 1,032 Number of 272 252 295 251 279 A-R Fatalities % of Total 26% 25% 32% 27% 27% **Fatalities**

Alcohol-Related Fatal and Personal Injury Crashes Alcohol-Impaired Drivers by Age Group



Alcohol-Related Fatal and Personal Injury Crashes Percentage of Alcohol-Impaired Drivers Who Are Female





Alcohol-Related Fatal and

Alcohol-Related Fatal and Personal Injury Crashes Day of Week: 2020 (N=3,211)

Monday 11% Tuesday 10% Wednesday 10% Thursday 12% Friday 16% Saturday 21% Sunday 20% 10% 30% 0% 20%

More than 4 out of 10 (41%) alcohol-related F&PI crashes occur on the weekend. Two thirds (66%) occur between 6pm and 3am.

Note: Fatalities refer to people, while fatal crashes refer to the crash event. One fatal crash (the event) may involve more than one vehicle and more than one fatality.

Source: All data were obtained from the NYS Department of Motor Vehicles Accident Information System (AIS).

Institute for Traffic Safety Management and Research, November 2021

^{*}An alcohol-related crash is a crash that has at least one of these factors: 1) "Alcohol Involvement" was reported as a contributing factor on the police accident report, 2) a ticket was issued for alcohol-impaired driving, or 3) a positive BAC was reported. Includes police-reported crashes only.