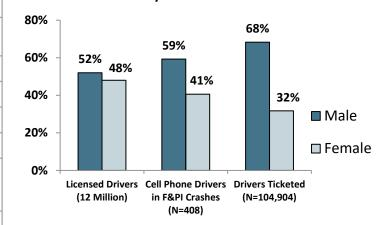
New York State Fact Sheet - Cell Phone Use

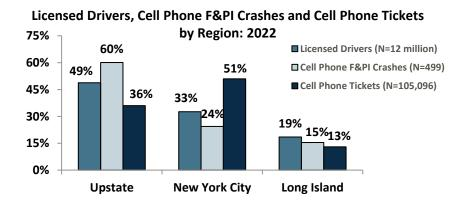
	2018	2019	2020	2021	2022	Change 2018-22
Cell Phone Involve	ment in Police	-Reported F	&PI Crashes	*		
Contributing Factor (CF) Only	278	285	252	252	276	-0.7%
Ticket Only	72	62	43	54	58	-19.4%
CF & Ticket	151	153	138	142	165	9.3%
TOTAL	501	500	433	448	499	-0.4%
Tickets Issued for Cell Phone Violations						
Talking on HH Cell Phone (VTL 1225c)	86,343	71,059	35,257	35,027	36,341	- 57.9%
Texting (VTL 1225d)	111,250	109,026	58,737	63,014	68,763	-38.2%
TOTAL	197,593	180,085	93,994	98,041	105,104	- 46.8%

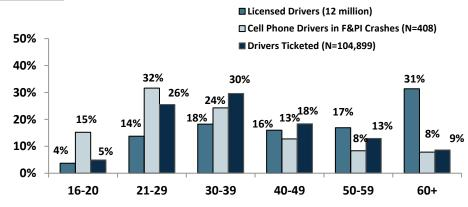
^{*} Cell phone crash is defined as a crash that meets at least one of the following: 1) having contributing factor of "Cell Phone (hand held)", "Cell Phone (hands free)" and/or "Texting" reported and/or 2) having a driver ticketed for violation of VTL 1225c or VTL 1225d.

Licensed Drivers, Cell Phone Drivers** in F&PI Crashes and Drivers Ticketed for Cell Phone Violations by Gender: 2022



Licensed Drivers, Cell Phone Drivers in F&PI Crashes and Drivers Ticketed for Cell Phone Violations by Age: 2022





^{**} A cell phone driver is a motor vehicle operator who meets at least one of these criteria: 1) had a vehicle contributing factor of "Cell Phone (hand held)", "Cell Phone (hands free)" and/or "Texting" on the police accident report, or 2) received a ticket for violation of VTL 1225c or VTL 1225d.

